

22-23 Climate Survey for Students

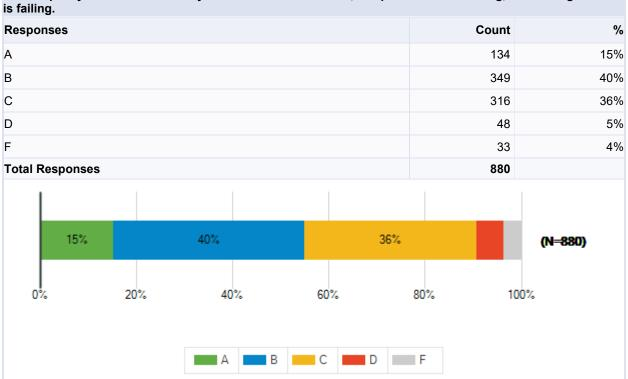
Survey Results

Lamar Consolidated High School

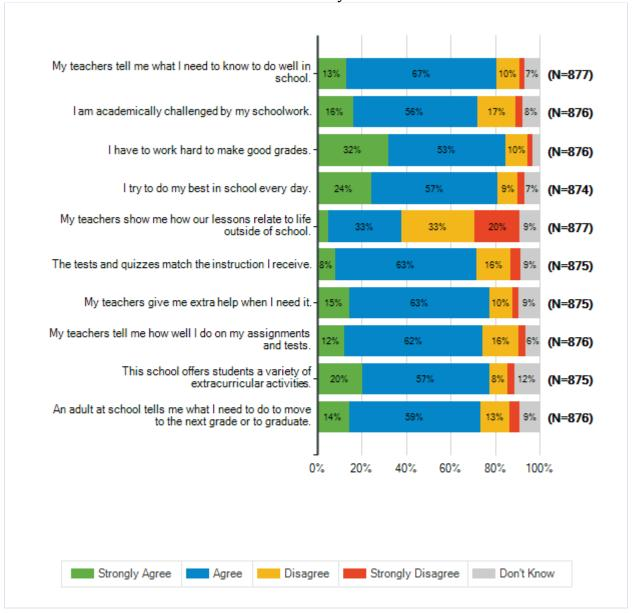
Lamar Consolidated ISD February 1 - March 21, 2023



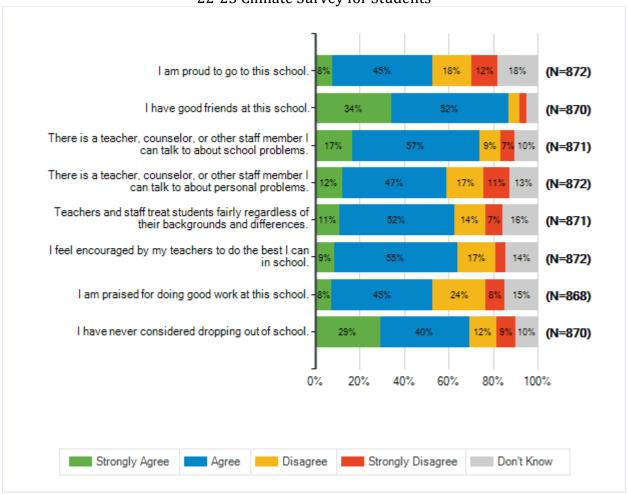
Students receive grades of A, B, C, D or F to report the quality of their work. What grade would you give the overall quality of the education at your school? On this scale, A represents outstanding, C is average and F is failing.



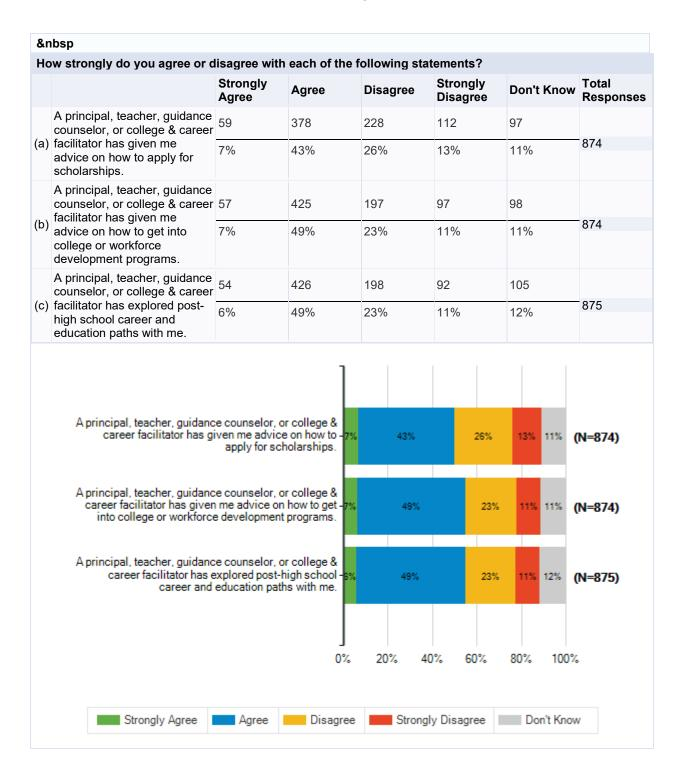
&r	bsp						
Нс	w strongly do you agree or d	lisagree wit	h each of th	e following sta	atements?		
		Strongly Agree	Agree	Disagree	Strongly Disagree	Don't Know	Total Responses
	My teachers tell me what I	117	590	88	22	60	
(a)	need to know to do well in school.	13%	67%	10%	3%	7%	877
	Laws and desirable shall award	142	487	151	29	67	
(b)	I am academically challenged by my schoolwork.	16%	56%	17%	3%	8%	876
	I have to want hand to make	281	460	87	18	30	
(c)	I have to work hard to make good grades.	32%	53%	10%	2%	3%	876
	I tour to along when the colony	212	495	80	25	62	
(d)	I try to do my best in school every day.	24%	57%	9%	3%	7%	874
	My teachers show me how	44	287	290	176	80	
(e)	our lessons relate to life outside of school.	5%	33%	33%	20%	9%	877
	The tests and guizzes match	73	552	136	38	76	
(f)	The tests and quizzes match the instruction I receive.	8%	63%	16%	4%	9%	875
	Musta a have aire was auton	128	550	89	25	83	
(g)	My teachers give me extra help when I need it.	15%	63%	10%	3%	9%	875
	My teachers tell me how well	108	544	139	29	56	
(h)	I do on my assignments and tests.	12%	62%	16%	3%	6%	876
	This school offers students a	179	498	70	27	101	
(i)	variety of extracurricular activities.	20%	57%	8%	3%	12%	875
	An adult at school tells me	126	518	111	41	80	
(j)	what I need to do to move to the next grade or to graduate.	14%	59%	13%	5%	9%	876



&r	ıbsp						
Но	w strongly do you agree or d	lisagree wit	h each of th	e following st	atements?		
		Strongly Agree	Agree	Disagree	Strongly Disagree	Don't Know	Total Responses
	I am proud to go to this	70	389	153	104	156	
(a)	school.	8%	45%	18%	12%	18%	872
	I have good friends at this	299	456	42	28	45	
(b)	I have good friends at this school.	34%	52%	5%	3%	5%	870
	There is a teacher, counselor,	145	497	82	57	90	
(c)	or other staff member I can talk to about school problems.	17%	57%	9%	7%	10%	871
	There is a teacher, counselor, or other staff member I can	106	410	145	100	111	
(d)	talk to about personal problems.	12%	47%	17%	11%	13%	872
	Teachers and staff treat students fairly regardless of	96	449	122	65	139	
(e)	their backgrounds and differences.	11%	52%	14%	7%	16%	871
	I feel encouraged by my	76	482	150	39	125	
(f)	teachers to do the best I can in school.	9%	55%	17%	4%	14%	872
	Laws wasiesed for deiner wood	66	392	207	73	130	
g)	I am praised for doing good work at this school.	8%	45%	24%	8%	15%	868
		254	348	107	75	86	
(h)	I have never considered dropping out of school.	29%	40%	12%	9%	10%	870

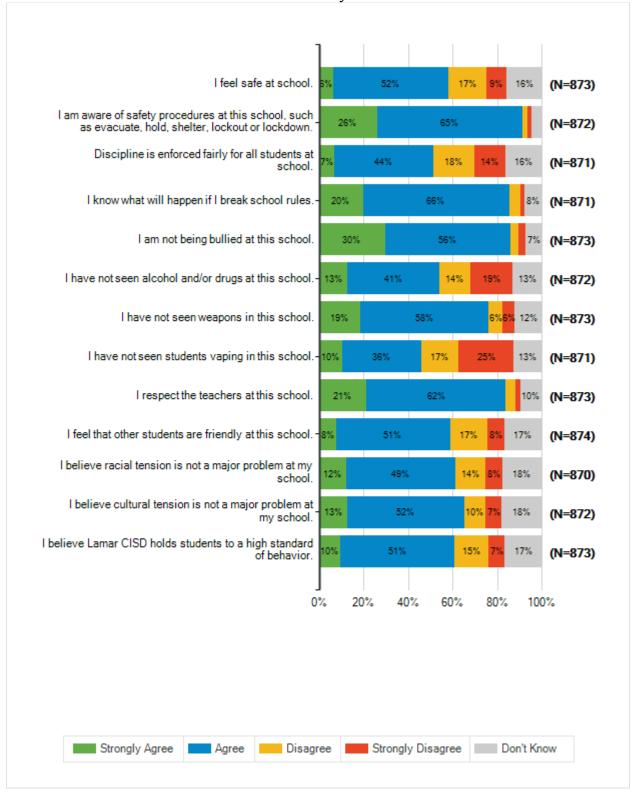


	ıbsp						
Hc	w strongly do you agree or d	lisagree with	n each of the	following st	atements?		
		Strongly Agree	Agree	Disagree	Strongly Disagree	Don't Know	Total Response
	I receive support that	60	449	156	50	159	
(a)	addresses my individual needs.	7%	51%	18%	6%	18%	874
	I receive the support I need to	71	513	137	47	105	
b)	prepare for the next grade level/life after high school.	8%	59%	16%	5%	12%	873
	My teacher(s) is/are available	84	561	98	23	107	
(c)	when needed.	10%	64%	11%	3%	12%	873
		109	482	137	52	94	
(d)	I adapt to changes easily.	12%	55%	16%	6%	11%	874
		96	449	162	93	74	
(e)	I handle frustrations well.	11%	51%	19%	11%	8%	874
.	I can complete all my	78	465	195	62	74	07.
(f)	assignments in a timely manner.	9%	53%	22%	7%	8%	874
	I receive support that addres	ses my indivi	dual needs7	% 51%	18	% <mark>6%</mark> 18% ((N=874)
	I receive the support I ne grade le	ed to prepare evel/life after h	for the next igh school.	% 5	9%	16% 12%	(N=873)
	My teacher(s) is/are	e available wh	en needed10	0%	64%	11% 12% ((N=873)
	ı	adapt to chan	iges easily 1	2%	55%	16% 6% 11% ((N=874)
		l handle frustr	ations well 1	1% 51	%	19% 11% 8% ((N=874)
	I can complete all my assign	ments in a time	ely manner9	% 53	%	22% 7% 8% ((N=874)
			0%	20%	40% 60%	80% 100%	;
	Strongly Agree	Agree	Disagree	e Stron	gly Disagree	Don't Knov	v

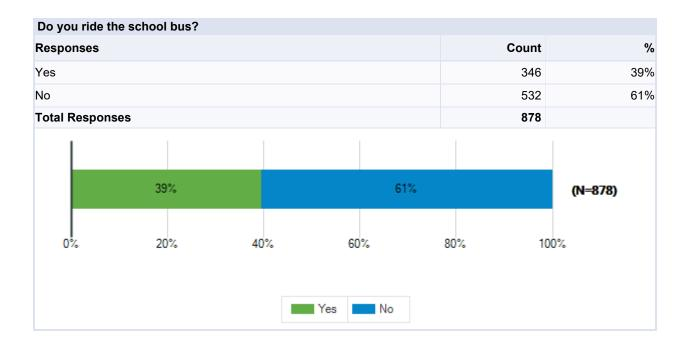


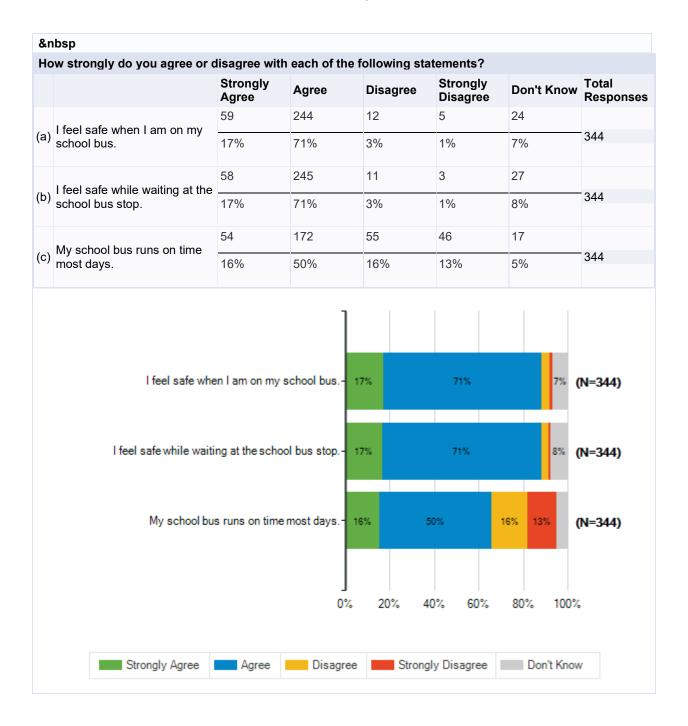
How strongly do you agree or disagree with each of the following statements? Strongly Strongly Total Agree Disagree **Don't Know** Agree Disagree Responses 230 503 77 26 37 My parents/guardians ask me about my day at school. 873 26% 58% 9% 3% 4% 101 406 204 68 94 My parents/guardians (b) participate in school activities 873 12% 47% 23% 8% 11% with me. My parents/guardians 95 387 187 63 140 (c) communicate with my teachers about how I am 872 11% 44% 21% 7% 16% doing in school. My parents/guardians or 160 472 108 58 77 other family members help 875 me with my homework if I 18% 54% 12% 7% 9% ask. My parents/guardians ask me about my day at school. -58% 26% (N=873) My parents/guardians participate in school activities 47% 23% 11% (N=873)with me. My parents/guardians communicate with my teachers 16% (N=872)about how I am doing in school. My parents/guardians or other family members help me 9% (N=875)with my homework if I ask. 0% 20% 40% 60% 80% 100% Strongly Agree Strongly Disagree Don't Know Agree Disagree

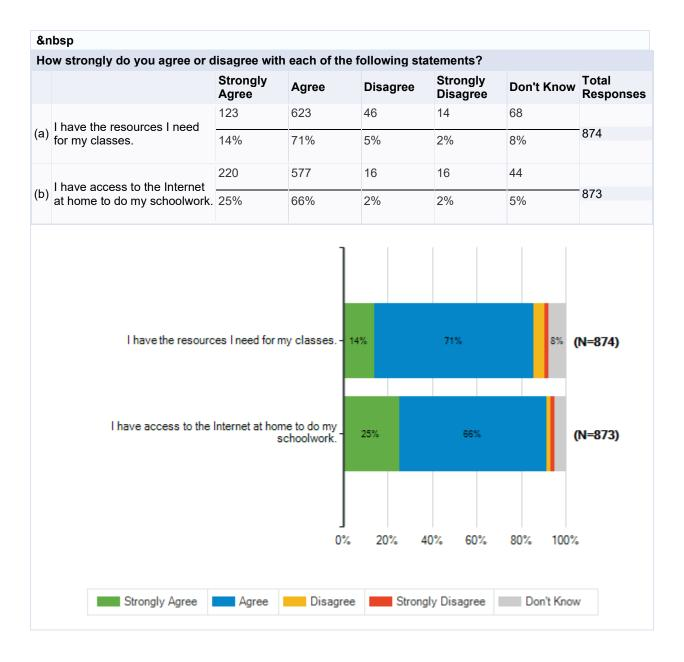
	bsp						
Но	w strongly do you agree or d	Strongly Agree	Agree	e following sta Disagree	Strongly Disagree	Don't Know	Total Responses
		55	451	149	80	138	Пооролосо
(a)	I feel safe at school.	6%	52%	17%	9%	16%	873
	I am aware of safety	227	569	21	13	42	
(b)	procedures at this school, such as evacuate, hold, shelter, lockout or lockdown.	26%	65%	2%	1%	5%	872
	Discipling is enforced fairly	62	385	160	121	143	
(c)	Discipline is enforced fairly for all students at school.	7%	44%	18%	14%	16%	871
	I know what will be an an if I	172	571	45	15	68	
(d)	I know what will happen if I break school rules.	20%	66%	5%	2%	8%	871
	Lam not being bullied at this	259	491	31	29	63	
(e)	I am not being bullied at this school.	30%	56%	4%	3%	7%	873
	I have not seen alcohol	111	360	123	165	113	
(f)	and/or drugs at this school.	13%	41%	14%	19%	13%	872
	I have not seen weapons in	163	502	53	49	106	
(g)	this school.	19%	58%	6%	6%	12%	873
	I have not seen students	90	310	146	216	109	
(h)	vaping in this school.	10%	36%	17%	25%	13%	871
	I reapport the tapphere of this	187	545	39	17	85	
(i)	I respect the teachers at this school.	21%	62%	4%	2%	10%	873
	I feel that other students are	67	447	145	67	148	
(j)	friendly at this school.	8%	51%	17%	8%	17%	874
	I believe racial tension is not	107	424	118	66	155	
(k)	a major problem at my school.	12%	49%	14%	8%	18%	870
	I believe cultural tension is	112	456	85	60	159	
(I)	not a major problem at my school.	13%	52%	10%	7%	18%	872
	I believe Lamar CISD holds	85	446	133	64	145	
(m)	students to a high standard of behavior.	10%	51%	15%	7%	17%	873

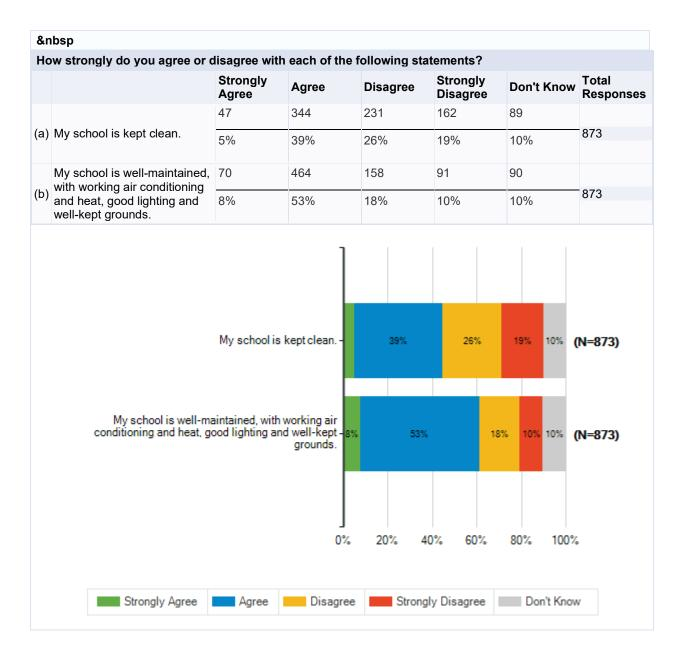


	llying	04			04		T-4-1
		Strongly Agree	Agree	Disagree	Strongly Disagree	Don't Know	Total Responses
	If I tell a teacher or other adult that someone is bullying me,	93	460	76	51	194	
a)		11%	53%	9%	6%	22%	874
	Students here make it clear	50	370	158	122	173	
b)	that bullying is not tolerated.	6%	42%	18%	14%	20%	873
	Teachers here make it clear	133	474	91	52	124	
c)	that bullying is not tolerated.	15%	54%	10%	6%	14%	874
	If I tell a teacher or oth bullying me, that person v	ner adult that will do someth	someone is ning to help. ⁻¹	1% 53	9%	6% 22% ((N=874)
	If I tell a teacher or oth bullying me, that person v Students here make it	will do someth	ning to help. ¹¹	1% 53			(N=874) (N=873)
	bullying me, that person v	will do someth	llying is not tolerated.			14% 20% (, , ,
	bullying me, that person v Students here make it	will do someth	llying is not tolerated.	6 42%	18%	14% 20% (N=873)
	bullying me, that person v Students here make it	will do someth	llying is not tolerated.	42%	18%	14% 20% ((N=873) (N=874)



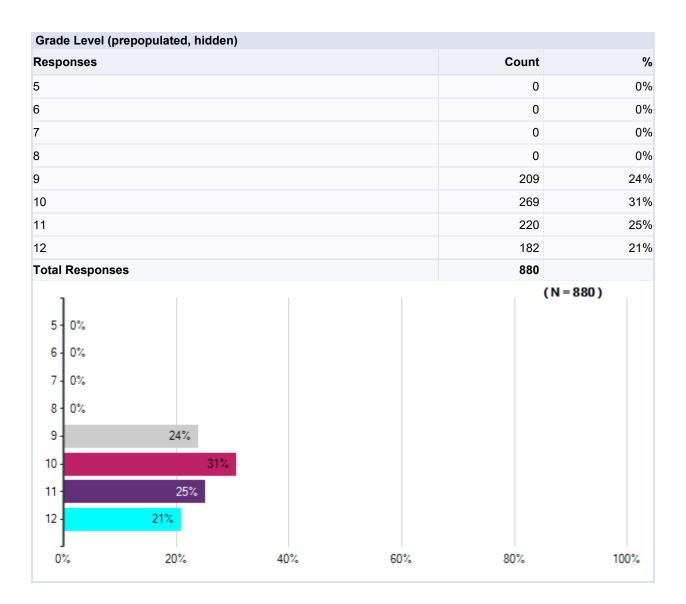


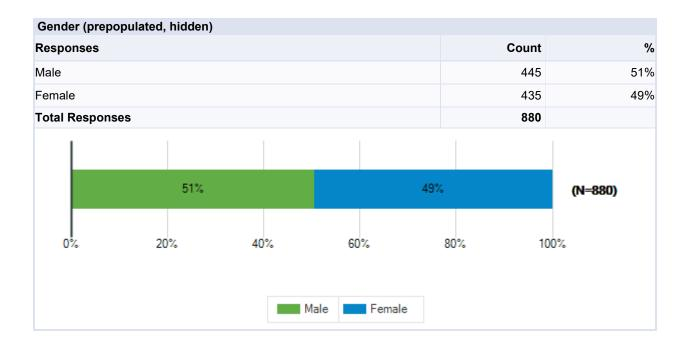


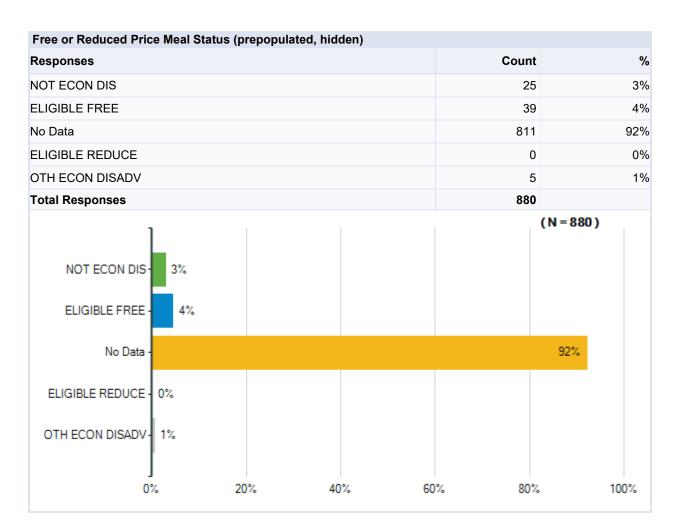


Overall Perceptions of Equity Thinking about Lamar CISD, how strongly do you agree or disagree with each of the following statements? Strongly Strongly **Total** Agree Disagree **Don't Know** Agree Disagree Responses 88 543 79 33 131 All students have equitable 874 (a) access and opportunity to 10% 62% 9% 4% 15% succeed. 61 438 75 84 217 The district distributes (b) resources equitably to all 875 7% 50% 9% 10% 25% schools in the district. The campus equitably 106 518 48 28 175 represents students and (c) families of diverse 875 12% 59% 3% 20% 5% backgrounds. 71 454 66 33 251 (d) Curriculum materials are culturally diverse. 875 8% 52% 8% 4% 29% All students have equitable access and opportunity to 62% 15% (N=874) succeed. The district distributes resources equitably to all 50% 25% (N=875)schools in the district. The campus equitably represents students and families 59% 20% (N=875)of diverse backgrounds. Curriculum materials are culturally diverse. - 8% 52% 29% (N=875) 0% 20% 40% 60% 80% 100% Strongly Agree Strongly Disagree Don't Know Agree Disagree

Culture and Climate Thinking about your school, how strongly do you agree or disagree with each of the following statements? Strongly Strongly Agree Disagree **Don't Know** Agree Disagree Responses 114 561 18 35 143 School leaders and staff at (a) my school are welcoming to 871 16% 13% 64% 4% 2% families of all cultures. School leaders and staff at 553 30 18 156 113 my school are welcoming to 870 families of all economic 13% 64% 3% 2% 18% backgrounds. School leaders and staff at 130 558 18 18 146 my school are welcoming to (c) families of all 870 2% 15% 64% 2% 17% races/ethnicities. 122 26 16 545 163 School leaders and staff at (d) my school are welcoming to 872 14% 63% 3% 2% 19% families of all religions. School leaders and staff at 127 546 27 19 153 my school are welcoming to 872 families who speak 15% 63% 3% 2% 18% languages other than English. School leaders and staff at my school are welcoming to 16% (N=871)families of all cultures. School leaders and staff at my school are welcoming to 18% (N=870)families of all economic backgrounds. School leaders and staff at my school are welcoming to 64% 17% (N=870)families of all races/ethnicities. School leaders and staff at my school are welcoming to 19% 63% (N=872)families of all religions. School leaders and staff at my school are welcoming to 15% 63% 18% (N=872)families who speak languages other than English. 0% 20% 40% 60% 80% 100% Strongly Agree Agree Disagree Strongly Disagree Don't Know



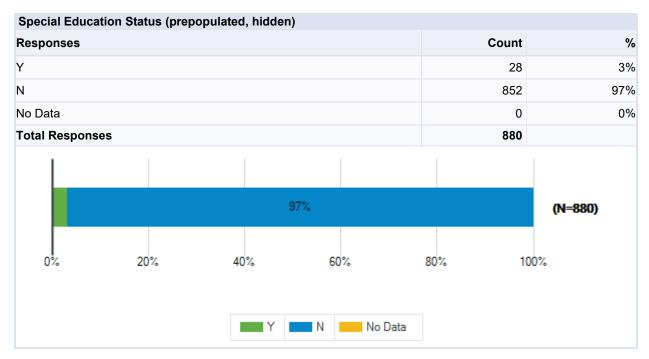


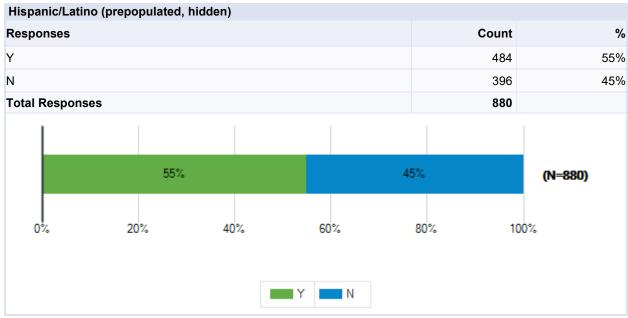


Language Spoken at Home(prepopulated, hidden)	Count	0/
Responses		%
AFRIKAANS	0	0%
AKAN	0	0%
ALBANIAN, TOSK	0	0%
AMHARIC	0	0%
ARABIC	4	0%
BALINESE	0	0%
BENGALI	0	0%
BOSNIAN	0	0%
BURMESE	0	0%
CAMBODIAN	0	0%
CANTONESE	1	0%
CEBUANO	1	0%
CHAOCHOW/TEOCHIU	0	0%
CHINESE	0	0%
CROATIAN	0	0%
CROW	0	0%
CZECH	0	0%
EFIK	0	0%
ENGLISH	587	67%
ESKIMO	0	0%
ESTONIAN	0	0%
ETHIOPIC	0	0%
EWE	0	0%
FARSI	5	1%
FINNISH	0	0%
FRENCH	1	0%
FUKIEN/HOKKIEN	0	0%
GERMAN	0	0%
GUJARATI	1	0%
HAINANESE	0	0%
HAITIAN-CREOLE	1	0%
HAKKA	0	0%
HAUSA	0	0%
HEBREW	0	0%
HINDI	1	0%
HUNGARIAN	0	0%
IBO/IGBO	2	0%
IDO/IODO		

22 25 diffiate barvey for beateries		
INDONESIAN	0	0%
ITALIAN	0	0%
JAPANESE	1	0%
KACHE	0	0%
KONKANI	0	0%
KOREAN	0	0%
KRIO	0	0%
KURDISH	0	0%
LAOTIAN	0	0%
LINGALA	0	0%
LITHUANIAN	0	0%
LUGANDA	0	0%
MALAY	0	0%
MALAYALAM	4	0%
MANDARIN	3	0%
MANDE	0	0%
MARATHI	0	0%
NATIVE AMERICAN LANGUAGES	0	0%
NEPALI	0	0%
NORWEGIAN	0	0%
No Data	0	0%
ORIYA	0	0%
OTHER LANGUAGES	2	0%
PANJABI	0	0%
PASHTO	0	0%
PILIPINO	4	0%
POLISH	0	0%
PORTUGUESE	0	0%
RUSSIAN	1	0%
SAMOAN	0	0%
SERBIAN	0	0%
SHANGHAI	0	0%
SHONA	0	0%
SIKKIMESE	0	0%
SINDHI	1	0%
SINHALESE	0	0%
SOMALI	0	0%
SOTHO	0	0%
SPANISH	237	27%
SWAHILI	0	0%
SWEDISH	0	0%

TAIWANESE/FORMOSAN/MIN NAN	0	0%
TAMIL	0	0%
TELUGU	0	0%
THAI	0	0%
TIBETAN	0	0%
TIGRINYA	0	0%
TIWA	0	0%
TURKISH	0	0%
UKRAINIAN	0	0%
URDU	10	1%
VIETNAMESE	9	1%
YORUBA	4	0%
Total Responses	880	





White	1)					
Asian 95 11' American Indian or Alaskan Native 90 10' Black or African American 229 26' Native Hawaiian or Other Pacific Islander 7 1' Total Responses 880 (N = 880) Asian 11% American Indian or Alaskan Native 10% Black or African American 26%				C	ount	%
American Indian or Alaskan Native 90 10' Black or African American 229 26' Native Hawaiian or Other Pacific Islander 7 1' Total Responses 880 (N = 880) American Indian or Alaskan Native 10% Black or African American 26%					459	52%
Black or African American Native Hawaiian or Other Pacific Islander Total Responses (N = 880) White Asian 11% American Indian or Alaskan Native Black or African American 26%					95	11%
Native Hawaiian or Other Pacific Islander 7 Total Responses 880 (N = 880) Asian - 11% American Indian or Alaskan Native - 10% Black or African American - 26%					90	10%
Total Responses White - 52% Asian - 11% American Indian or Alaskan Native - 10% Black or African American - 26%					229	26%
White - 52% Asian - 11% American Indian or Alaskan Native - 10% Black or African American - 26%	er				7	1%
White - 52% Asian - 11% American Indian or Alaskan Native - 10% Black or African American - 26%					880	
Native Hawaiian or Other Pacific Islander - 1%	n- 11% re- 10%	26%	52%			
Native Hawaiian or Other Pacific Islands		er e - 11% re - 10%	er 11% e- 10% 26%	er 52% e- 10% e- 26%	er 52% e- 10%	Count 459 95 90 229 er 7 880 (N = 88)

